

# Dense Coordination Network Capable of Selective CO<sub>2</sub> Capture from C1 and C2 Hydrocarbons

Satoshi Horike,<sup>†,‡</sup> Keisuke Kishida,<sup>§</sup> Yoshihiro Watanabe,<sup>§</sup> Yasutaka Inubushi,<sup>∥</sup> Daiki Umeyama,<sup>†</sup> Masayuki Sugimoto,<sup>†</sup> Tomohiro Fukushima,<sup>†</sup> Munehiro Inukai,<sup>⊥</sup> and Susumu Kitagawa<sup>\*,†,⊥,#</sup>

<sup>†</sup>Department of Synthetic Chemistry and Biological Chemistry, Graduate School of Engineering, Kyoto University, Katsura, Nishikyo-ku, Kyoto 615-8510, Japan

<sup>‡</sup>Japan Science and Technology Agency, PRESTO, 4-1-8 Honcho, Kawaguchi, Saitama 332-0012, Japan

<sup>§</sup>Research and Development Center, Showa Denko K. K., 2, Oaza, Nakanosu, Oita 870-0189, Japan

<sup>||</sup>Synthesis Research Laboratory, Kurashiki Research Center, Kuraray Co. Ltd., 2045-1, Sakazu, Kurashiki, Okayama 710-0801, Japan

<sup>1</sup>Institute for Integrated Cell-Material Sciences (WPI-iCeMS), Kyoto University, Yoshida, Sakyo-ku, Kyoto 606-8501, Japan

<sup>#</sup>Japan Science and Technology Agency, ERATO, Kitagawa Integrated Pores Project, Kyoto Research Park, Bldg no. 3, Shimogyo-ku, Kyoto 600-8815, Japan

**Supporting Information** 

**ABSTRACT:** We elucidated the specific adsorption property of  $CO_2$  for a densely interpenetrated coordination polymer which was a nonporous structure and observed gas separation properties of  $CO_2$  over  $CH_4$ ,  $C_2H_4$ , and  $C_2H_6$ , studied under both equilibrium and kinetic conditions of gases at ambient temperature and pressure.

C rystalline porous materials have been intensively studied because of their functions, such as gas storage, separation, and heterogeneous catalysis. Regarding the gas separation, porous coordination polymers (PCPs) or metal-organic frameworks (MOFs) have been highlighted in the past decade.<sup>1</sup> These are constructed from metal cations and organic ligands and versatile porous structures for gas separation are feasible.

In general, pores of PCP/MOFs are filled with synthetic solvents or water molecules from the air as templates, and we need a pretreatment (activation) by heating under vacuum condition for the use of gas storage and separation.<sup>2</sup> We have not focused on densely packed coordination polymers for gas adsorption because they are apparently nonporous. If we could find gas adsorption/separation properties by dense coordination polymers, then it gives a new insight for design of adsorbent. To develop such unique materials, herein we employed a dense, nonporous coordination polymer with a triply interpenetrated system. The mutual interpenetration avoids inclusion of synthetic solvents and water molecules during the synthesis. We elucidated the intrinsic structure flexibility of the dense framework, and it exhibited an efficient CO<sub>2</sub> separation property over several hydrocarbons, such as methane (CH<sub>4</sub>), ethylene ( $C_2H_4$ ), and ethane ( $C_2H_6$ ). Note some ionic crystals and organic hosts show guest accommodation behavior in the nonporous phase.<sup>3</sup> However, a neutral and nonporous coordination polymer has scarcely been observed in gas separation. It is because dense coordination networks should be thermodynamically stable and networks have only a small interaction with gas molecules.

 $Zn(NO_3)_2 \cdot 6H_2O$ , 5-nitroisophthalic acid  $(H_2 \cdot 5NO_2 \cdot ip)$ , and 1,2-di(4-pyridyl)ethylene (dpe) were reacted with *N*,*N'*dimethylformamide under N<sub>2</sub> atmosphere, and a white microcrystalline compound  $[Zn(5NO_2 \cdot ip)(dpe)]$  (1) was obtained. The formula of 1 was determined by single X-ray diffraction analysis and elemental analysis. Crystal structure of 1 is shown in Figure 1. The asymmetric unit of 1 contains one of

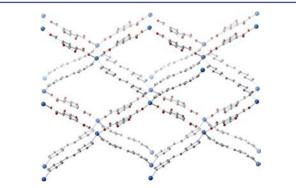


Figure 1. Crystal structure of a single reticular network of 1. Actual crystal structure of 1 is a three-fold interpenetrated dense structure. H atoms are omitted. Zn, blue; C, gray; O, red; and N, sky blue, respectively.

each:  $Zn^{2+}$  ion,  $5NO_2$ -ip, and dpe ligand. The  $Zn^{2+}$  center is coordinated by two oxygen atoms from two carboxylate groups of  $5NO_2$ -ip and two nitrogen atoms from dpe to form a ZnO2N2 tetrahedral geometry. Further linkages of  $Zn^{2+}$  and ligands extend to form a 3D reticular network with high void spaces. Then each network is interpenetrated with a three-fold fashion to stabilize the assembled structure of **1**. The compound is four-connected 3D ( $6^5.8$ )-**dmp** topology, which is identified by TOPOS software.<sup>4</sup> Based on a recent analysis of the CCDC crystal database,<sup>4a</sup> we found several isostructures

Received:
 March 1, 2012

 Published:
 June 5, 2012

with the same topology.<sup>5</sup> Their gas sorption properties are also described later.

There is no guest molecule observed in the structure. Powder X-ray diffraction of as-synthesized 1 matches the simulated pattern of 1 from single crystal structure. As the crystal structure does not contain any guest molecule, no void volume is observed by PLATON program<sup>6</sup> when we set probe molecule as 3.3 Å which is a kinetic diameter of CO<sub>2</sub>. When we use 2.8 Å for probe diameter, eventually observe 6.3% of void volume. This is much smaller than the kinetic diameters of almost all the gases and comparable to hydrogen ( $H_2$ , 2.89 Å). 1 adsorbs negligible amount of H<sub>2</sub>O from adsorption isotherms at 298 K. TGA profile of as-synthesized 1 does not show clear weight loss over 400 °C and it supports no guest molecules are included in the framework of 1 and the framework has high thermal stability under N<sub>2</sub> atmosphere. As a result, we regard 1 as nonporous, dense coordination polymer for gas molecules such as CO<sub>2</sub>.

To estimate the gas adsorption property of 1 without an initial activation process, we employed a powder sample of assynthesized 1 and measured the CO<sub>2</sub>, CH<sub>4</sub>, C<sub>2</sub>H<sub>4</sub>, and C<sub>2</sub>H<sub>6</sub> gas adsorption isotherms. Physical properties of these gases are comparable, and separations of these gases, such as CO<sub>2</sub>/CH<sub>4</sub>, CO<sub>2</sub>/C<sub>2</sub>H<sub>4</sub>, C<sub>2</sub>H<sub>4</sub>/C<sub>2</sub>H<sub>6</sub>, under ambient temperature and pressure have been a significant challenge. Figure 2a shows

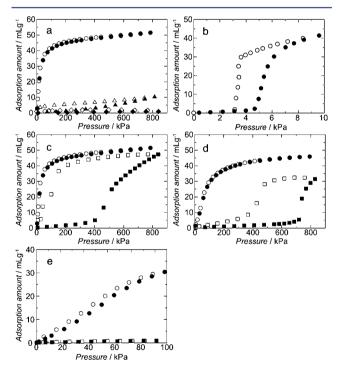


Figure 2. Adsorption/desorption isotherms of 1 for (a)  $CO_2$  (circle),  $CH_4$  (diamond), and  $C_2H_6$  (triangle) at 273 K; (b) methanol at 298 K; (c)  $CO_2$  (circle) and  $C_2H_4$  (square) at 273 K; (d)  $CO_2$  (circle) and  $C_2H_4$  (square) at 298 K; (e)  $CO_2$  (circle) and  $C_2H_4$  (square) at 298 K in the range of 0–101 kPa. Close characters are adsorption, and open characters are desorption.

adsorption isotherms of  $CO_2$  and  $CH_4$  at 273 K. We observe a Type-I isotherm for  $CO_2$  and the total uptake amount reaches 50 mL g<sup>-1</sup>. Type-I profile is representative for a gas adsorption of microporous compounds.<sup>7</sup> Although the kinetic diameter of  $CO_2$  is clearly larger than the interstices in **1**, we observed over 40 mL g<sup>-1</sup> of adsorption below 101 kPa, and we assume that

the dense structure of 1 shows rearrangement with the accommodation of CO2 molecules. On the other hand, 1 adsorbs less than 3 mL  $g^{-1}$  of CH<sub>4</sub> across the entire pressure range studied. The selectivity is probably because of a molecular sieving effect since 1 possesses very restricted void spaces even after the structural rearrangement and CH<sub>4</sub> could not enter the structure. CO<sub>2</sub>/CH<sub>4</sub> separation has been studied by the use of various porous materials to purify CH4 from biogas, and the framework is also interesting with regard to the application.<sup>8</sup> The adsorption property on ethane  $(C_2H_6)$  was also studied (Figure 2a). C<sub>2</sub>H<sub>6</sub> is larger than CO<sub>2</sub> and CH<sub>4</sub>, and the boiling point is close to that of CO<sub>2</sub>. If boiling points of gases were the major factor for adsorption in 1, we could observe similar isotherms for CO2 and C2H6. If the kinetic diameters of the gases were the major factor, then distinct adsorption behavior would be observed. CO2 and C2H6 are both adsorbed when we employ porous compounds with a pore diameter above 0.6 nm. However, as shown in Figure 2a, the observed C2H6 adsorption amount of 1 was negligible (less than 10 mL  $g^{-1}$  at 800 kPa), and the clear separation behavior of CO<sub>2</sub> and C<sub>2</sub>H<sub>6</sub> is observed from single component gas adsorption studies.

We also synthesized two reported coordination compounds which possess the same structural topology (( $6^{5.8}$ )-dmp) and evaluated the gas sorption properties. [Zn(isophthalate)(1,2-bis(4-pyridyl)ethane)]<sup>5a</sup> adsorbs both CO<sub>2</sub> and C<sub>2</sub>H<sub>4</sub> with Type-I isotherms at 273 K, whereas [Zn(5-methylisophthalate)(1,2-bis(4-pyridyl)ethane)]<sup>9</sup> does not adsorb any gas molecule representing its nonporosity. These results tell that the gas separation property of 1 originates from not only the structural topology but also the substituent groups of ligands and the degree of packing.

To investigate the structural rearrangement of 1, we studied the mechanism by use of methanol as an adsorbate. Adsorption/desorption isotherms of methanol at 298 K are shown in Figure 2b. We observed a sigmoid-type adsorption isotherm, and the adsorption behavior is regarded as a "gateopening" phenomenon.<sup>10</sup> The gate-opening behavior is representative for PCP/MOF frameworks with flexible characteristics, and the phenomena are observed for structure transformation from nonporous to porous phase during the gas sorption processes.<sup>11</sup> Then it is different from that in the robust porous compounds, and the pressure of a gate opening usually depends not only on the fluid-solid interaction but also fluidfluid interaction, in other words, the boiling point of the gas. XRD pattern of 1 with fully loaded methanol at 298 K was measured. The overall crystal structure of 1 changes as it adsorbs methanol, indicating the dense framework of 1 has flexibility, and the structure returns to an initial phase as it releases methanol. Interestingly, the rate of methanol release of 1 in the air is quite fast, and the transformation to the original, dense structure is completed less than 5 min. This suggests the as-synthesized 1 is thermodynamically much more stable than with methanol in a wide range of methanol vapor pressure. We tried characterizing the crystal structure of 1 with methanol; however, we have not succeeded because of the loss of single crystallinity.

Since we observed gas accommodation into 1 via flexible behavior, we tried to detect a local dynamic motion of the framework of 1 by solid-state NMR.<sup>12</sup> Narrow interspace of 1 is surrounded with aromatic rings of two kinds of organic ligands,  $S-NO_2$ -ip and dpe. To detect the dynamics of organic moiety, protons in the framework were partially deuterated by use of dpe-d4 (1,2-di(4-pyridyl-d2)ethylene) ligand. Successful synthesis of deuterated 1 was confirmed by XRD, and the solidstate <sup>2</sup>H NMR spectrum was measured at 298 K (see Supporting Information (SI)). The obtained spectrum shows typical Pake-doublet-type pattern with a quadrupole coupling constant (Qcc) = 173 kHz. This value is close to that of Qcc for a deuteron on a rigid aromatic ring.<sup>13</sup> This line shape indicates that the fast rotational jumps of the pyridyl rings of dpe ligand in 1 do not occur at the temperature, and we assume that the dynamic rearrangement is observed only when gas molecules are accessing the framework.

As evidenced by the binding ability of  $CO_2$  for 1, we next tried to observe the separation ability for CO<sub>2</sub> and ethylene  $(C_2H_4)$ .  $C_2H_4$  has comparable physical properties with CO<sub>2</sub>. Recently a few olefin/paraffin separations have been investigated on PCP/MOFs, <sup>14</sup> but the separation of CO<sub>2</sub> over  $C_2H_4$ has not been studied regardless of its significance.<sup>15</sup> For instance, oxidation reaction processes using C<sub>2</sub>H<sub>4</sub> gas have side reactions and produce CO<sub>2</sub> as a byproduct. Figure 2c,d shows CO2 and C2H4 gas adsorption isotherms at 273 and 298 K. At 273 K, different from that of CH<sub>4</sub> and C<sub>2</sub>H<sub>6</sub>, an adsorption isotherm of  $C_2H_4$  represents the gate-opening behavior, like a methanol adsorption at 298 K. There is almost no adsorption in the pressure range from 0 to 400 kPa, and at this point, sudden adsorption occurs, and the adsorption amount of C<sub>2</sub>H<sub>4</sub> reaches to 48 mL  $g^{-1}$  at 800 kPa. At 298 K, the total adsorption amount of  $C_2H_4$  is smaller than that of 273 K (32 mL g<sup>-1</sup> at 800 kPa), and the pressure point to start adsorbing is 720 kPa. The decrease of adsorption amount and shift of adsorption pressure point are because of a weaker interaction of  $C_2H_4$  and the framework of 1 as measurement temperature increases. At 298 K and 101 kPa, as shown in Figure 2e, distinguishable adsorption profiles of CO<sub>2</sub> and C<sub>2</sub>H<sub>4</sub> remain and 31 mL g<sup>-1</sup> of  $CO_2$  is adsorbed, whereas a negligible amount of  $C_2H_4$  is adsorbed. Linear adsorption profile is an advantage for separation by a pressure swing adsorption (PSA) process regarding the regeneration energy, and further optimization of the steepness of CO<sub>2</sub> isotherm by use of solid solution systems of 1 could be possible.<sup>16</sup> According to the gas adsorption measurements under equilibrium conditions, dense coordination network 1 possesses promising property for separation of  $CO_2$  over  $C_2H_4$  at ambient temperature and pressure. Conventional porous materials, such as zeolites and a molecular sieve, and  $\pi$ -complexation sorbents exhibit Type-I adsorption isotherm for both  $CO_2$  and  $C_2H_4$  or preferable adsorption for  $C_2H_4$  over  $CO_2$  with chemical interaction,<sup>8a,17</sup> and the preferential CO<sub>2</sub> adsorption of 1 over C<sub>2</sub>H<sub>4</sub> is an unique character.

To evaluate the gas separation ability for solid adsorbents, not only the study under an equilibrium condition for a single gas component but also the study under flowing (kinetic) conditions for mixed gas is important. Then we measured breakthrough curve of 1 under the mixture of  $C_2H_4$  and  $CO_2$  ( $C_2H_4/CO_2 = 80:20$  (vol)) at 298 K (Figure 3). Total pressure of the gas mixture was 0.74 MPa, space velocity was 1.2 min<sup>-1</sup>, and consequently relative pressures of  $CO_2$  and  $C_2H_4$  were 0.59 and 0.15 MPa, respectively. The breakthrough curve suggests a clear separation property of  $CO_2$  over  $C_2H_4$  under kinetic conditions. Composition of gas in outlet is almost 100% of  $C_2H_4$  and no detection of  $CO_2$ . After 60 min of retention time, it reaches breakpoint and goes back to the original gas fraction in the mixture. Note the recovery profile is gradual indicating that the  $CO_2$  is effectively bound to 1. The relative pressure of

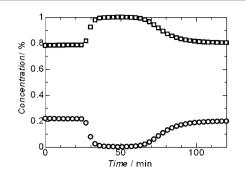


Figure 3. Breakthrough curves of  $C_2H_4/CO_2$  mixture (80:20 (vol)) for 1. Open circle is  $CO_2$ , and open square is  $C_2H_4$ . Measured at 298 K, the total pressure was 0.74 MPa, and the space velocity was 1.2 min<sup>-1</sup>.

 $C_2H_4$  at 298 K is below the gate-opening pressure to promote the structure transformation of 1.

In conclusion, we demonstrated a significant potential of dense coordination frameworks for the gas separation. The densely interpenetrated compound 1 showed intrinsic structure flexibility and effective  $C_2H_4/CO_2$  gas separation under both equilibrium conditions by single gas components and mixed-gas flowing conditions at ambient temperature and pressure. Gas separation property of the dense coordination networks contributes to the decrease in the total energy consumption, especially for the PSA process. Structure nonporosity for gases allows a skip in the initial activation process, and the structure flexibility affords a low-energy requirement for regeneration of adsorbents. The result would highlight a various densely packed coordination framework so far and in the future as potential adsorbents for the gas separation.

# ASSOCIATED CONTENT

#### Supporting Information

Sample preparation, procedures of measurements, TGA, XRD,  $H_2O$  sorption, solid-state <sup>2</sup>H NMR. CCDC deposition number of 1 is 862 167. This material is available free of charge via the Internet at http://pubs.acs.org.

### AUTHOR INFORMATION

**Corresponding Author** 

kitagawa@icems.kyoto-u.ac.jp

# Notes

The authors declare no competing financial interest.

## ACKNOWLEDGMENTS

This work was supported by New Energy and Industrial Technology Development Organization (NEDO) and by Japan Science and Technology Agency PRESTO program, Grants-in-Aid for Scientific Research, Japan Society for the Promotion of Science (JSPS), Japan Science and Technology Agency ERATO program. iCeMS is supported by World Premier International Research Initiative (WPI), MEXT, Japan.

## REFERENCES

(1) (a) Lee, J. Y.; Olson, D. H.; Pan, L.; Emge, T. J.; Li, J. Adv. Funct. Mater. 2007, 17, 1255. (b) Britt, D.; Tranchemontagne, D.; Yaghi, O. M. Proc. Natl. Acad. Sci. U.S.A. 2008, 105, 11623. (c) Li, J. R.; Kuppler, R. J.; Zhou, H. C. Chem. Soc. Rev. 2009, 38, 1477. (d) Hupp, J. T.; Farha, O. K. Acc. Chem. Res. 2010, 43, 1166. (e) Keskin, S.; van Heest, T. M.; Sholl, D. S. ChemSusChem 2010, 3, 879. (f) Chen, B. L.; Xiang, S. C.; Qian, G. D. Acc. Chem. Res. 2010, 43, 1115. (g) Krishna, R.; van

## Journal of the American Chemical Society

Baten, J. M. Phys. Chem. Chem. Phys. **2011**, *13*, 10593. (h) Kim, T. K.; Suh, M. P. Chem. Commun. **2011**, *47*, 4258. (i) Sumida, K.; Rogow, D. L.; Mason, J. A.; McDonald, T. M.; Bloch, E. D.; Herm, Z. R.; Bae, T. H.; Long, J. R. Chem. Rev. **2011**.

(2) (a) Kitagawa, S.; Kondo, M. Bull. Chem. Soc. Jpn. 1998, 71, 1739.
(b) Chen, B. L.; Liang, C. D.; Yang, J.; Contreras, D. S.; Clancy, Y. L.; Lobkovsky, E. B.; Yaghi, O. M.; Dai, S. Angew. Chem., Int. Ed. 2006, 45, 1390.

(3) (a) Atwood, J. L.; Barbour, L. J.; Jerga, A.; Schottel, B. L. Science 2002, 298, 1000. (b) Espallargas, G. M.; Hippler, M.; Florence, A. J.; Fernandes, P.; van de Streek, J.; Brunelli, M.; David, W. I. F.; Shankland, K.; Brammer, L. J. Am. Chem. Soc. 2007, 129, 15606. (c) Uchida, S.; Kawamoto, R.; Tagami, H.; Nakagawa, Y.; Mizuno, N. J. Am. Chem. Soc. 2008, 130, 12370. (d) Tsue, H.; Ono, K.; Tokita, S.; Ishibashi, K.; Matsui, K.; Takahashi, H.; Miyata, K.; Takahashi, D.; Tamura, R. Org. Lett. 2011, 13, 490.

(4) (a) Alexandrov, E. V.; Blatov, V. A.; Kochetkov, A. V.; Proserpio, D. M. *CrystEngComm* **2011**, *13*, 3947. (b) O'Keeffe, M.; Peskov, M. A.; Ramsden, S. J.; Yaghi, O. M. *Acc. Chem. Res.* **2008**, *41*, 1782.

(5) (a) Bourne, S. A.; Lu, J. J.; Moulton, B.; Zaworotko, M. J. Chem. Commun. 2001, 861. (b) Li, X. J.; Cao, R.; Guo, Z. G.; Bi, W. H.; Yuan, D. Q. Inorg. Chem. Commun. 2006, 9, 551.

(6) Spek, A. L. J. Appl. Crystallogr. 2003, 36, 7.

(7) Sing, K. S. W.; Everett, D. H.; Haul, R. A. W.; Moscou, L.; Pierotti, R. A.; Rouquerol, J.; Siemieniewska, T. Pure Appl. Chem. 1985, 57, 603.

(8) (a) Choudhary, V. R.; Mayadevi, S. Zeolites 1996, 17, 501.
(b) Grande, C. A.; Rodrigues, A. E. Ind. Eng. Chem. Res. 2007, 46, 4595.

(9) Ma, L. F.; Wang, L. Y.; Hu, J. L.; Wang, Y. Y.; Yang, G. P. Cryst. Growth. Des. 2009, 9, 5334.

(10) (a) Kitaura, R.; Seki, K.; Akiyama, G.; Kitagawa, S. Angew. Chem., Int. Ed. 2003, 42, 428. (b) Coudert, F. X.; Jeffroy, M.; Fuchs, A. H.; Boutin, A.; Mellot-Draznieks, C. J. Am. Chem. Soc. 2008, 130, 14294. (c) Kondo, A.; Kajiro, H.; Noguchi, H.; Carlucci, L.; Proserpio, D. M.; Ciani, G.; Kato, K.; Takata, M.; Seki, H.; Sakamoto, M.; Hattori, Y.; Okino, F.; Maeda, K.; Ohba, T.; Kaneko, K.; Kanoh, H. J. Am. Chem. Soc. 2011, 133, 10512. (d) Aguado, S.; Bergeret, G.; Titus, M. P.; Moizan, V.; Nieto-Draghi, C.; Bats, N.; Farrusseng, D. New. J. Chem. 2011, 35, 546.

(11) (a) Férey, G.; Serre, C. Chem. Soc. Rev. 2009, 38, 1380.
(b) Horike, S.; Shimomura, S.; Kitagawa, S. Nat. Chem. 2009, 1, 695.
(12) Tycko, R. Nuclear Magnetic Resonance Probes of Molecular Dynamics; Kluwer Academic Publishers: Dordrecht, The Netherlands, 1994.

(13) Rice, D. M.; Wittebort, R. J.; Griffin, R. G.; Meirovitch, E.; Stimson, E. R.; Meinwald, Y. C.; Freed, J. H.; Scheraga, H. A. J. Am. Chem. Soc. **1981**, 103, 7707.

(14) (a) Pan, L.; Olson, D. H.; Ciemnolonski, L. R.; Heddy, R.; Li, J. Angew. Chem., Int. Ed. 2006, 45, 616. (b) Hartmann, M.; Kunz, S.; Himsl, D.; Tangermann, O.; Ernst, S.; Wagener, A. Langmuir 2008, 24, 8634. (c) Snurr, R. Q.; Lee, C. Y.; Bae, Y. S.; Jeong, N. C.; Farha, O. K.; Sarjeant, A. A.; Stern, C. L.; Nickias, P.; Hupp, J. T.; Nguyen, S. T. J. Am. Chem. Soc. 2011, 133, 5228. (d) Bux, H.; Chmelik, C.; Krishna, R.; Caro, J. J. Membr. Sci. 2011, 369, 284.

(15) Zhou, J. X.; Zhang, Y. C.; Guo, X. W.; Song, W. J.; Bai, H. L.; Zhang, A. F. *Energy Fuels* **2006**, *20*, 778.

(16) Fukushima, T.; Horike, S.; Inubushi, Y.; Nakagawa, K.; Kubota, Y.; Takata, M.; Kitagawa, S. *Angew. Chem., Int. Ed.* **2010**, *49*, 4820.

(17) (a) Hyun, S. H.; Danner, R. P. J. Chem. Eng. Data 1982, 27, 196.
(b) Calleja, G.; Pan, J.; Calles, J. A. J. Chem. Eng. Data 1998, 43, 994.
(c) Zhou, J. X.; Zhang, Y. C.; Guo, X. W.; Zhang, A. F.; Fei, X. M. Ind. Eng. Chem. Res. 2006, 45, 6236.